
LAZERGUIDE[™] 2000 Laser-guided layout system

LESS SET UP TIME— MORE STRIPING PROFIT

The LazerGuide 2000 Laser-Guided Layout System *ELIMINATES TEDIOUS MANUAL LAYOUT WORK WHILE PRODUCING LASER QUALITY LINES EVERY TIME.* This industry-leading technology produces a laser reference line that when paired with the Graco AutoLayout[™] II system, eliminates the need for tape measures, string, chalk and a second person—reducing your setup time and cutting labor costs.







Parking Lots

Intersections

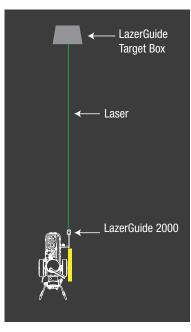


Athletic Fields

STRIPE STRAIGHTER THAN EVER— SIMPLY POINT AND STRIPE

- 1. Place the LazerGuide Target Box
- 2. Line up the LazerGuide 2000
- 3. Stripe

LazerGuide Setup



LASER QUALITY LINES IN RECORD TIME!

ELIMINATE STRING LINES— IMPROVE PRODUCTIVITY AND CUT COSTS

No more wasting time laying out parking lots with strings, tape measures and chalk— *STRIPE PARKING LOTS WITH JUST ONE PERSON.*


Traditional Method

Requires a string line, chalk and 2 people

LazerGuide 2000 Laser-Guided Layout System

No string line, no chalk and 1 person





LAZERGUIDE 2000 LASER-GUIDED LAYOUT SYSTEM FOR:

► LineLazer V HP Automatic	17T540
LineLazer V Standard	17T541
LineLazer ES 1000	17T543
► LineLazer 130Hs	17T544
LineLazer 3400	17U799

LAZERGUIDE 2000 FEATURES

Higher productivity

No more wasting time laying out parking lots with strings, tape measures and chalk

Less labor

Stripe parking lots with just one person

Simple operation

Just line it up with the target box and go

Accurate

Once lined up you are assured straight lines every time even in windy conditions

Less fatigue

No more kneeling down to place and move string lines or measuring tapes